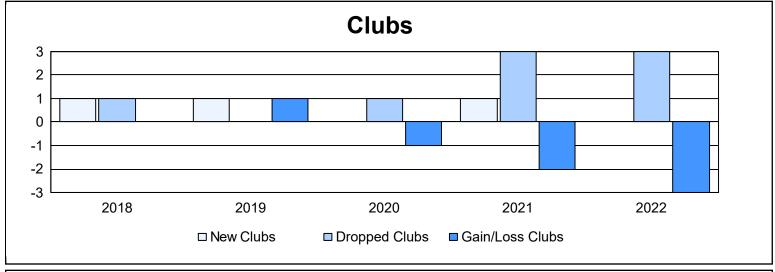
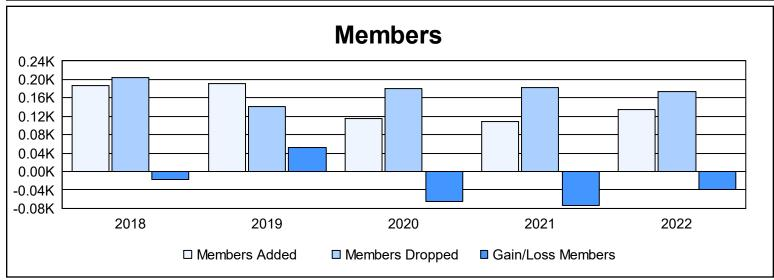
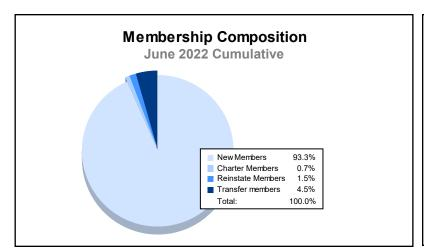
District 34 C

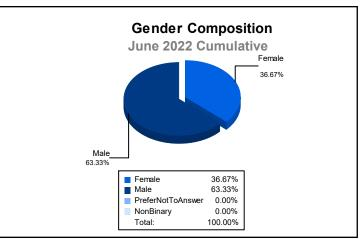
As of June 2022 Cumulative

Year	New Clubs	Dropped Clubs	Gain/ Loss Clubs	New Members	Charter Members	Reinstate Members	Transfer Members	Total Member Added	Total Members Dropped	Gain/ Loss Members
2017-2018	1	1	0	141	31	7	7	186	203	-17
2018-2019	1	0	1	153	32	4	3	192	141	51
2019-2020	0	1	-1	96	8	5	6	115	181	-66
2020-2021	1	3	-2	63	33	3	10	109	182	-73
2021-2022	0	3	-3	125	1	2	6	134	174	-40
Average	1	2	-1	116	21	4	6	147	176	-29









MBR0065 Page 2 of 2 6/8/2023 7:58:47AM